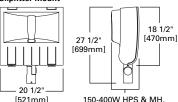
COOPER LIGHTING - LUMARK®

DIMENSIONS

Slipfitter Mount

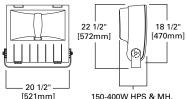


150-400W HPS & MH, 1000W HPS 9 1/2" [241mm] 1000W MH 10 1/2" [267mm]

18 1/2"

[470mm]

Yoke Mount



150-400W HPS & MH, 1000W HPS 9 1/2" [241mm] 1000W MH 10 1/2" [267mm]

YOKE- AND TRUNNION-MOUNT DRILL PATTERN

[25mm]

2" [51mm]

DESCRIPTION

The Lumark Nighthawk III utilizes a soft-cornered aerodynamic design to provide excellent EPA ratings and an aesthetically pleasing appearance. Dark bronze polyester powder coat finish assures corrosion resistance and long-lasting aesthetics. U.L. listed and CSA certified for wet locations.

1 1/<u>2" [</u>38mm]

5 3/8'

[137mm]

3 1/2'

[89mm]

NIGHTHAWK III

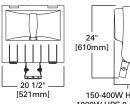
150-1000W

High Pressure Sodium Pulse Start Metal Halide Metal Halide

> SLIPFITTER-, YOKE-, OR TRUNNION-MOUNTED **FLOODLIGHT**

- Aerodynamically designed die-cast aluminum housing has low EPA rating and is finished in a dark bronze polyester powder coat
- Flush, draw-action latches offer easy access to lamp compartment without tools and maintain integrity of seal when closed
- Die-cast aluminum with integral cast hinges for toolless access
- Heat- and impact-resistant tempered glass. Lens is mounted flush with door surface to reduce wind drag and prevent dirt or moisture from accumulating
- Door gasket is foam-inplace silicone, providing maximum protection of interior components from the elements
- Available in three (3) mounting variations. Slipfitter: Die-cast aluminum integral slipfitter mounts on 2 3/8" to 3" O.D. tenon. Yoke: Heavy-duty steel yoke provides flexibility in mounting from a variety of surfaces. Trunnion: Die-formed steel trunnion is easily adapted to many areas and allows easy fixture aiming.
- Approximate net weight: 59 lbs. (27 kgs.)

Trunnion Mount

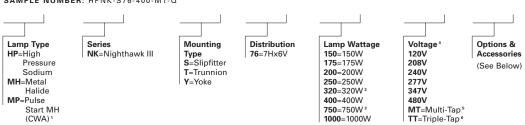


150-400W HPS & MH. 1000W HPS 9 1/2" [241mm] 1000W MH 10 1/2" [267mm]

EPA-Effective Projected Area: 2.7

ORDERING INFORMATION





9/16" [14mm] 7/8" [22mm]

dia. hole

3 3/4" [95mm]


1 7/8

[48mm]

dia. hole (2)

STOCK SAMPLE NUMBER (Lamp Included)

SAMPLE NUMBER: MHNKS1K



Refer to standard ordering information to add options and accessories.

For Pole Information Refer to Cooper Lighting Pole Section

Options 9

F1=Single Fuse (120, 277 or 347V)

F2=Double Fuse (208, 240 or 480V)

Q=Quartz Restrike DC Bayonet Base (Hot Strike Only) EM=Quartz Restrike Cold Start Time Delay Relay (Not available in 1000W)

PER=NEMA Twistlock Photocontrol Receptacle T=Removable Quick-Disconnect Power Tray (Cannot be used with 1000W units)

LL=Lamp Included 10

Accessories VS/NK=Vandal Shield

VS/NK/1000=Vandal Shield for 1000W Units

WG/NK=Wire Guard (Specify Color)

OA/RA1016=Photoelectric Control, 105-285-Volt NEMA Type OA/RA1027=Photoelectric Control, 480 Volt NEMA Type

OA/RA1028=Field Installed NEMA Twistlock Photocontrol Receptacle (Order Photocontrol Separately)

OA/RA1201=Photoelectric Control, 347 Volt NEMA Type TV/NK=Top or Bottom Visor (Specify Color)

SV1/NK=Single Side Visor (Specify Color) SV/NK=Double Side Visor (Specify Color)

OA/RA1013=Shorting Cap for NEMA Twistlock Photocontrol Receptacle TYS-XX=Trunnion or Yoke Slipfitter for 2 3/8", 3", or 3 1/2" O.D. Tenon

LAMP TYPE	WATTAGE
Metal Halide	150, 175, 250, 400, 1000W
Pulse Start Metal Halide	200, 250, 320, 400, 750W
High Pressure Sodium	150, 250, 400, 750, 1000W

NOTES: 1 200, 250, 320, 350, 400, & 750W. 2 Pulse Start Metal Halide only. 3 HPS & MP only. 4 Products also available in non-US voltages and 50Hz for international markets. Consult factory for availability and ordering information. 5 Multi-Tap ballast is 120/208/240/277V wired 277V. 6 Triple-Tap ballast is 120/277/347V wired 347V. 7 Multi-tap ballast, 7Hx6V distribution, bronze finish, and lamp are standard for stock product. 8 250W stock product only available with Metal Halide lamp and slipfitter mount. 9 Add as suffix in the order shown. 10 Lamp is shipped separate from luminaire. Lamp is Cooper designated product based on luminaire requirements. Specified lamps must be ordered as a separate line item. 11 Order separately, replace XX with color suffix. 12 Specifications and dimensions subject to change without notice.